Treasure Hunt – Places (Ages 6 to 8)

The object of this Treasure Hunt is to solve all the clues and find the Treasure! The clues point to the following locations:

Clue 2 - Near the Picture of the Harp

Clue 3 - Near the Picture of the Castle

Clue 4 - Near the Picture of the Bell

Final Clue - Near the Picture of the Barn

The Treasure should be hidden under the teacher's desk.

These pictures are included at the end of this document.

The person who controls the Treasure Hunt is called the Hunt Master.

Hunt Master:

Cut up the clues, keeping the first ones, and leave them at the locations above. Decide on the treasure. This is something that can be hidden Under the Atlas. You can use a box or bag filled with candy, coins, and/or toys. It's a good idea to have consolation prizes as well. Since everyone will be directed to the same location, make sure there are enough copies of the clue at that location for those children/teams who are not first to arrive. Four copies of each clue are included in this document.

Designate Teams. The theme for this Hunt is Numbers around the World. Name your teams accordingly. If there are no teams (just individual players) you can skip this. Distribute the first clue to the players or teams. You can deliver the first clue in a decorated envelope or in a box with a few prizes. Or you can read them the first clue.

Tell them to begin. Keep an eye on how each player or team is doing and provide help for those who fall behind. Let them know they can ask you for help.

Alternately, you can have the students raise their hands when they think they have solved the clue. Ask them to designate one member of the team to find the clue and then read it to the rest of the class. This method keeps the chaos to a minimum.



What country has this famous landmark? Put one letter in each square. Save this clue! You will need the letters for the last clue.

1	2	3	4	5	6



What country has this famous landmark? Put one letter in each square. Save this clue! You will need the letters for the last clue.

1	2	3	4	5	6



What country has this famous landmark? Put one letter in each square. Save this clue! You will need the letters for the last clue.

1	2	3	4	5	6



What country has this famous landmark? Put one letter in each square. Save this clue! You will need the letters for the last clue.

1	2	3	4	5	6

Clue 2



In which country would you see these men? Put one letter in each square. Save this clue! You will need the letters for the last clue.

7	8	9	10	11	12	13

Clue 2



In which country would you see these men? Put one letter in each square. Save this clue! You will need the letters for the last clue.

7	8	9	10	11	12	13




In which country would you see these men? Put one letter in each square. Save this clue! You will need the letters for the last clue.

7	8	9	10	11	12	13




In which country would you see these men? Put one letter in each square. Save this clue! You will need the letters for the last clue.

7	8	9	10	11	12	13




In which country would you see this? Put one letter in each square. Save this clue! You will need the letters for the last clue.

14	15	16	17	18




In which country would you see this? Put one letter in each square. Save this clue! You will need the letters for the last clue.

14	15	16	17	18



In which country would you see this? Put one letter in each square. Save this clue! You will need the letters for the last clue.

14	15	16	17	18



In which country would you see this? Put one letter in each square. Save this clue! You will need the letters for the last clue.


14	15	16	17	18



This magnificent sculpture is in South Dakota. It's called Mt. ______. Put one letter in each square. Save this clue! You will need the letters for the last clue.

After you write the letter in the boxes, go to a picture of a barn to find you next clue.


19	20	21	22	23	24	25	26



This magnificent sculpture is in South Dakota. It's called Mt. _____. Put one letter in each square. Save this clue! You will need the letters for the last clue.

After you write the letter in the boxes, go to a picture of a barn to find you next clue.


19	20	21	22	23	24	25	26



This magnificent sculpture is in South Dakota. It's called Mt. _____. Put one letter in each square. Save this clue! You will need the letters for the last clue.

After you write the letter in the boxes, go to a picture of a barn to find you next clue.

19	20	21	22	23	24	25	26



This magnificent sculpture is in South Dakota. It's called Mt. _____. Put one letter in each square. Save this clue! You will need the letters for the last clue.

After you write the letter in the boxes, go to a picture of a barn to find you next clue.

19	20	21	22	23	24	25	26

Now take your clues and fill in these boxes:

20	17	13	6	25

Т							6	
	26	3	14	22	7	19		20

			K
15	26	21	

Now take your clues and fill in these boxes:

20	17	13	6	25

Т							
	26	3	14	22	7	19	20

			K
15	26	21	

Now take your clues and fill in these boxes:

20	17	13	6	25

Т							
	26	3	14	22	7	19	20

			K
15	26	21	

Now take your clues and fill in these boxes:

20	17	13	6	25

Т							
	26	3	14	22	7	19	20

			K
15	26	21	







